# Thursday 2<sup>nd</sup> April 2020

## Good morning Year 2 <sup>(2)</sup>

Here is your timetable for the day. Answers will be provided at the bottom but if you do have any questions or feedback just email me a clear photo of your work. As always, remain hard working like I know you are and please keep yourselves safe. I cannot wait to see you all again soon.

PS – if you want to, why don't you start keeping a diary? One day in the future, the events we are living though now will become history and will be very interesting for people to learn about. You could be the next Samuel Peyps! ;)

Speak soon, Miss Thorpe x

## Keep scrolling....your work is at the bottom!

9:00 – 10 am	Maths task
	? M AFPINE 5 Answers in your yellow exercise books
	Email me if you're stuck on <a href="mailto:lthorpe.airyhill@yeat.co.uk">lthorpe.airyhill@yeat.co.uk</a>
10:00 – 10:30 am	Break and relax time
	Break
	7:100 8
10:30 – 11:30 am	Daily English activity + reading of a book – if you need a
	ENGLISH new book visit <a href="https://www.oxfordowl.co.uk/for-home/find-a-">https://www.oxfordowl.co.uk/for-home/find-a-</a>
	book/library-page/ for a free e-book to enjoy
	Email me if you're stuck on <a href="mailto:lthorpe.airyhill@yeat.co.uk">lthorpe.airyhill@yeat.co.uk</a>
11:30 – 1:00pm	Lunch time and relax time
	Bs cak
	T: 1000
1:00 – 1:30 pm	Spelling Practise times tables / spellings / reading of a book
1.00 - 1.00 pm	Tradisc times tables / spellings / reading of a book
	TIMES TABLES
1:30 – 2:00pm	Daily Joe Wicks PE lesson (this will support your physical
-	and mental health – super important!)
	https://www.youtube.com/channel/UCAxW1XT0iEJo0TYIRfn
	6rYQ
0.00.000	
2:00- 2:30pm	Break and relax time
	- Break

2:30 – 3:30p m




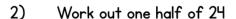
Wider learning activity (choose from an activity set by the class teacher each day or an activity planned by a parent / carer. This might be topic based or something to do around your house)

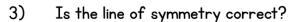
## Maths learning for today...



1) Does the picture show  $\frac{1}{3}$  shaded?

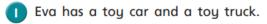








4) Work out 27 + 9



The toy car is 12 cm long.

The toy truck is 7 cm longer than the toy car.

a) How long is the toy truck?



b) What is the total length of both toys together?



Jack, Teddy and Aisha buy cards for Dora's birthday.







- Teddy's card is 12 cm high.
- Jack's card is half the height of Teddy's card.
- Aisha's card is 3 cm taller than Teddy's card.
- a) What is the height of Jack's card?

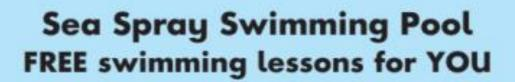


b) What is the height of Aisha's card?

cm
----

c) What is the difference in height between Jack's card and Aisha's card?





Are you aged between 5 and 10? Would you like to learn to swim or to improve your swimming skills? Then you may be interested in our fantastic offer during the school summer holidays.

Sea Spray Swimming Pool is running a super ten-day swimming course and we are making you an offer you can't refuse because two of the lessons will be completely free!



The lessons are suitable for complete beginners to advanced swimmers. The instructors are trained to teach swimming, life-saving and all water skills. Are you scared of water? Don't worry! Our trainers are experts in dealing with nervous beginners.

The lessons will run from 1st - 14th August.



4	<b>Find</b> and <b>copy two</b> things children have to take when they go to the lessons.			(page 3)
	1			
	2			
5	<i>'golden' rules</i> This means the rules	are		(page 5)
	Tick <b>one</b> .			
	very expensive to follow.		only for good swimmers.	
	very important.		completely useless.	

(pages 4-5)

Put ticks in the table to show which sentences are **true** and which are **false**.

Sentence	True	False
The lessons are only for good swimmers.		
A six-year-old could take part in the lessons.		
Children can sign up on their own.		
There is a party at the end of the course.		

### Optional - wider learning for today...

## Today it's SCIENCE!

The results from the broad bean science experiment we set up in class are in.

Miss Thorpe brought home our broad bean seeds and continued to give them what they needed to see how they would grow. Let's take a look at how they've grown under the different conditions.

#### **BB Sun and water**

As you can see, this broad bean has begun germination. It has completely broken out of its seed coat and you can see the new plant growing from the seed. It has become a seedling.

#### **BB Sun no water**

Nothing happened at all to this poor seed






#### BB Water no sun

This broad bean had a tiny crack in the seed coat but nothing else

#### BB no sun no water

Nothing happened at all to this poor seed





## Write up/draw a picture explaining what our results show.

#### You should consider think about:

Which conditions helped our seeds grow the best? Why is this?

Which conditions were the worst for our seed? Why is this?

Did you think this was going to happen?

How could you use what you have learnt in the future?

# Now check your answers...

## **Maths**

## **Starter:**

Yes

12

No

36

11 o'clock

# **Activity:**

The toy truck is 19cm
31cm
Jacks card is 6cm
Aisha's card is 15cm
6cm jump to 15cm OR 15cm – 6cm = **9cm** 

# **English**

4. swimming kitPacked lunchTowelAdult helper/carer



# 5. very important

6.

Sentence	True	False
The lessons are only for good swimmers.		/
A six-year-old could take part in the lessons.	<b>~</b>	
Children can sign up on their own.		/
There is a party at the end of the course.	1	

# **Wider learning**

Email me photos for feedback © Ithorpe.airyhill@yeat.co.uk